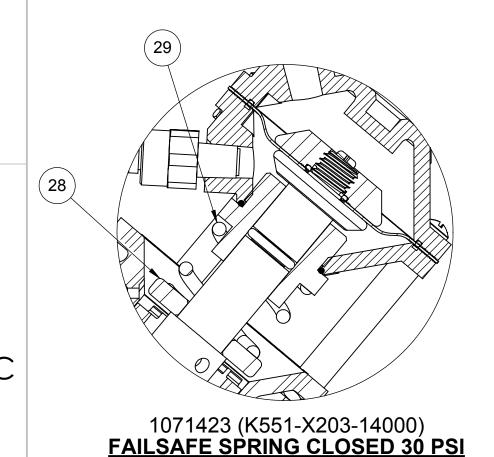
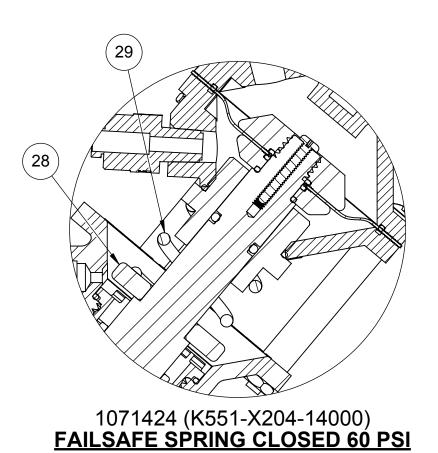
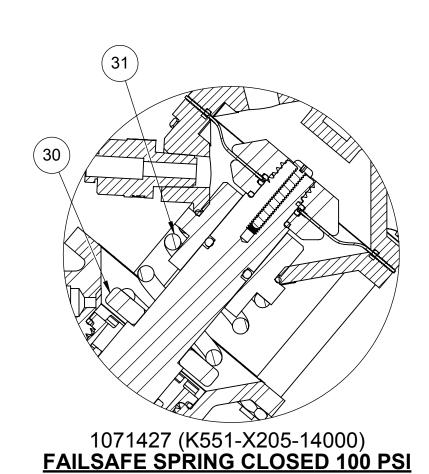


REVISIONS					
ECN	REV.	DESCRIPTION	DATE	APP'D	
		SEE SHEET 1 FOR LIST OF CHANGES.			







23 22
24
25
21

1079761 (K551-X210-14000) **LIMIT STOP** 

REPAIR PARTS KITS			
DESCRIPTION	PART NO.		
INT. PARTS KIT (LIMIT STOP) CONSIST OF ITEM NO'S 23 THRU 26	1075040 (521-LS)		

CONVERSION KITS			
DESCRIPTION	PART NO.		
CONVERSION PARTS KIT (LIMIT STOP) CONSISTS OF ITEM NO'S 23 THRU 27	1071090 (K521-LSC)		

LIMIT STOP MODEL					
ITEM NO.	DESCRIPTION		PART NUMBER	QTY.	
21	SCREW, LS, 521	SS	1075058	1	
22	O-RING, 2-012	BUNA	1071668	1	
23	NUT, LS, 521	SS	1075057	1	
24	O-RING, 2-016	BUNA	1071671	1	
25	CAP, LS, 521	NORYL	43724	1	
36	SHAFT, 5521		1075349	1	

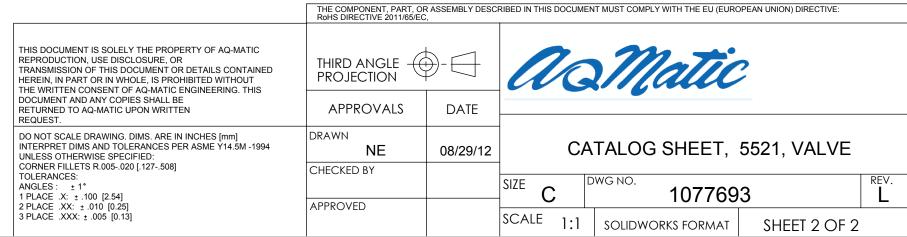
FAILSAFE SPRING CLOSED - 30 PSI					
ITEM NO.	DESCRIPTION		PART NUMBER	QTY.	
26	RETAINER, SPRING	PVC	1075351	1	
29	SPRING, COMPRESSION	SS	1075366	1	
32	SHAFT, 5521		1075349	1	

FAILSAFE SPRING CLOSED - 60 PSI					
ITEM NO.	DESCRIPTION		PART NUMBER	QTY.	
28	RETAINER, SPRING	PVC	1075351	1	
29	SPRING, COMPRESSION	SS	1075370	1	
32	SHAFT, 5521		1075349	1	

<b>FAILSAFE SPRING CLOSED - 100 PSI</b>					
ITEM NO.	DESCRIPTION		PART NUMBER	QTY.	
30	RETAINER, SPRING	PVC	1075351	1	
31	SPRING, COMPRESSION	SS	1075365	1	
32	SHAFT, 5521		1075349	1	

## NOTE:

- 1. LIMIT STOP OPTION ONLY OFFERED ON FAIL SAFE SPRING CLOSED MODELS.
- 2. FAILSAFE OPTION NOT OFFERED IN CONVERSION KIT FORM DUE TO SPECIAL ASSEMBLY REQUIREMENTS.
- COMPONENTS/ASSEMBLIES TO BE COMPLIANT AND COMPATIBLE WITH **EUROPEAN UNION DIRECTIVE 2002/95/EEC** (RoHS) REQUIREMENTS.
- SEE DRAWING 1081309 FOR UNION END CONNECTORS & GROOVED ADAPTORS SEE SHEET 1 FOR STANDARD NORMALLY OPEN CONFIGURATION



D